



## **Table of Contents**

Page No.	Particulars
1	Market Commentary
2	Market Summary and Numbers that matter
3	G-Sec Yields, Currency Futures, Dollar Index, Key Commodities Tracker & Index Trend Analysis
4	Nifty Technical
5	Nifty Futures
6	Bank Nifty Futures
7	Nifty Options
8	Disclaimer

#### MARKET COMMENTARY

Indian equity benchmarks ended in red terrain on Friday. Markets made a negative start of the day, amid concerns over continues rising coronavirus cases in the country. India reported 332,503 fresh coronavirus infections on Friday, taking the cumulative caseload to 16,257,309, Worldometer showed. Adding more pessimism, S&P Global Ratings said the Indian economy is projected to grow at 11 per cent in the current fiscal, but flagged the substantial impact of broader lockdowns on the economy. In its report on Asia-Pacific Financial Institutions, S&P said the control of COVID-19 remains a key risk for the economy. New infections have spiked in recent weeks and the country is in the middle of a second pandemic wave.

Benchmarks cut all of their losses and turned positive in late morning deals. Traders got relief, as Finance Minister Nirmala Sitharaman said the industry is in recovery mode and several Budget proposals are on course, including disinvestment, despite a fresh wave of coronavirus infections and local lockdowns. Adding more comfort among market participants, Chief Economic Adviser K V Subramanian said the impact of the second wave of COVID-19 on the Indian economy may not be 'very large'. He also said predicting the second wave was a real problem for researchers across the globe.

However, indices failed to hold gains in afternoon deals and faced volatility, after credit rating agency, India Ratings and Research (Ind-Ra) in its latest report has revised down India's FY22 real GDP growth forecast to 10.1 per cent, from earlier projection of 10.4 per cent, citing the second wave of COVID-19 infections and slower pace of vaccination. At a time when large parts of the country are experiencing tremendous pressure on medical infrastructure, it expects the second wave to start subsiding by mid-May. Also, rating agency Fitch Ratings has affirmed India's long-term foreign-currency Issuer Default Rating (IDR) at 'BBB-' with a negative outlook.

On the global front, European markets were trading lower, ending the week on a negative tone as investors study a slew of corporate earnings, particularly from Daimler, and economic data releases. Asian markets ended mostly higher on Friday, even after Singapore's consumer prices rose in March. The data from the Monetary Authority of Singapore and the Ministry of Trade and Industry showed that the consumer price index rose 1.3 percent year-on-year in March, following a 0.7 percent increase in February. This latest consumer prices outcome was largely due to a rise in core inflation and prices for private transportation cost. MAS core CPI, which excludes costs of accommodation and private road transport, grew 0.5 percent annually in March, following a 0.2 percent increase in the preceding month.



#### MARKET SUMMARY

Domestic Indices	Close	Points	% Change
SENSEX	47848.45	-202.22	-0.42
NIFTY	14341.35	-64.80	-0.45
MIDCAP	19953.19	32.12	0.16
SMLCAP	21005.01	106.48	0.51
BSEFMC	12516.84	-102.82	-0.81
AUTO	21610.74	-103.68	-0.48
POWER	2447.65	56.09	2.35
REALTY	2397.45	-25.99	-1.07
BSE IT	26260.80	-203.85	-0.77
BANKEX	36023.82	-30.95	-0.09
OIL GAS	14514.03	4.06	0.03
METAL	16155.95	-69.17	-0.43
INDIA VIX	22.69	-0.34	-1.45

## **ADVANCE-DECLINE**

Index	Advance	Decline	Unchanged
NSE	1028	862	110
BSE	1576	1356	167

## MARKET TURNOVER (₹ in Crs)

Segment	Current	Previous	Net %
BSE CASH	3852	4955	(22)
NSE CASH	65712	70939	(7)
NSE F&O	2441002	8849232	(72)

## **KEY INDICES RATIOS**

INDEX	P/E	P/B	Dividend Yield
NIFTY	32.07	4.11	1.00
SENSEX	32.94	3.21	0.82

## FII & DII - CAPITAL MARKETS (₹ in Crs)

FII-DII*	Buy	Sell	Net
DII	5152	3456	1696
FII	6729	8090	(1361)

Note: FII & DII Figures are provisional

## FII DERIVATIVES (₹ in Crs)

FII	Buy	Sell	Net
Index Futures	5440.92	5673.68	(233)
Index Options	259063.32	258753.31	310
Stock Futures	17768.14	16471.55	1297
Stock Options	18614.91	18464.73	150

#### **PUT-CALL RATIO**

Index	Current	Previous
NIFTY	1.27	1.27
BANK NIFTY	1.04	1.13

# SECURITIES BAN FOR TRADE IN F&O FOR 26-04-2021

1 011 20 01 2021	
	IBULHSGFIN
	SUNTV



## 10-YEAR GOVERNMENT SECURITIES YIELD

Country	Current	Previous	% Chg
INDIA	6.041	6.050	-0.15
USA	1.556	1.556	0.00

## DOLLAR INDEX

Dollar Index	Current	Previous	% Chg
DXY	91.08	91.33	-0.28

## **CURRENCY FUTURES**

Expiry	Close	Chg Point	% Chg
28-Apr -21 USD-INR	75.05	-0.02	-0.03
28-Apr -21 EUR-INR	90.46	0.01	0.01
28-Apr -21 GBP-INR	104.19	-0.18	-0.17
28-Apr -21 JPY- INR	69.49	0.09	0.14

## KEY COMMODITIES TRACKER

Commodity	Current	Chg Point	% Chg
Gold	1775.61	-7.50	-0.43
Silver	25.96	-0.15	-0.57
Crude-Oil	62.14	0.67	1.09
Brent-Crude	66.02	0.62	0.95

## **INDEX TREND ANALYSIS**

INDEX	CLOSE	S2	S1	PIVOT	R1	R2	DAILY	WEEKLY	MONTHLY
NIFTY	14341	14171	14256	14359	14444	14546	Neutral	Neutral	Buy
SENSEX	47878	47342	47610	47938	48206	48534	Neutral	Neutral	Buy
NIFTY FUTURES	14333	14150	14242	14355	14447	14560	Neutral	Neutral	Buy
BANK NIFTY	31722	30978	31350	31749	32121	32521	Neutral	Neutral	Buy
CNX IT	25609	25295	25452	25689	25846	26083	Neutral	Neutral	Buy
CNX MIDCAP	23493	23147	23320	23514	23687	23880	Neutral	Neutral	Buy
CNX SMALLCAP	8251	8148	8199	8254	8305	8360	Buy	Neutral	Buy
INDIA VIX	22.69	19.14	20.92	21.98	23.76	24.83	Buy	Neutral	Buy



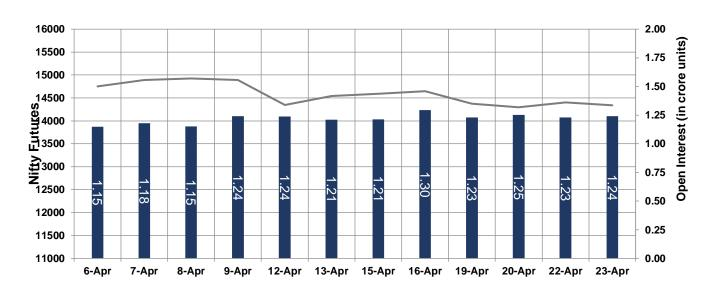
#### NIFTY TECHNICAL & INDICES LEVEL

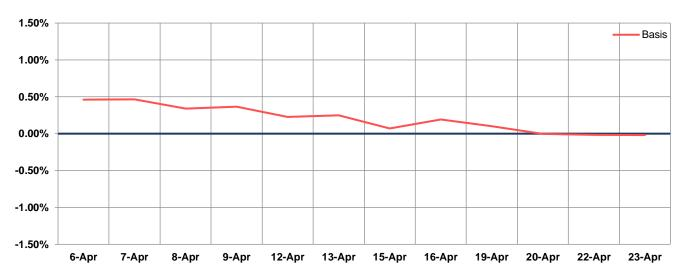


➤ Nifty Cash prices have settled at **14341.35** down by 0.45 percent from the previous close. On the upper side it has resistance of **14470** and **14630** levels, while lower side it has support of **14210** and **14130** levels. Intraday traders should be cautious and take position accordingly.



### **NIFTY FUTURES**

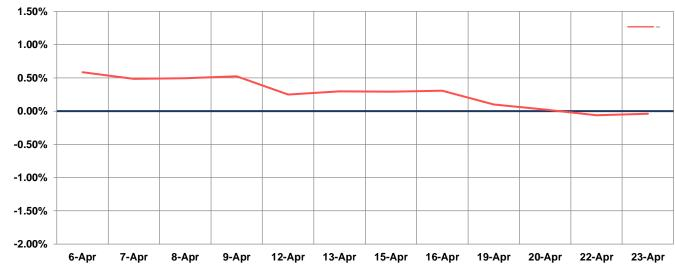






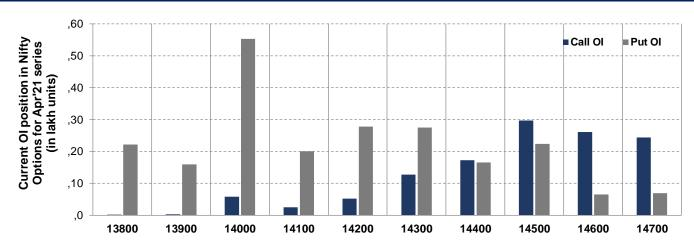
## BANK NIFTY FUTURES

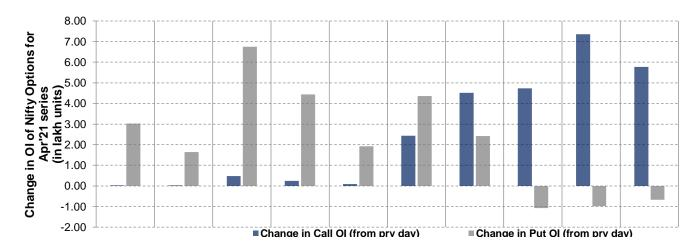






#### **NIFTY OPTIONS**





- Among Nifty calls 14,500 SP from the April month expiry was the most active call with an addition of 0.50 million in open interests.
- ➤ Among Nifty puts 14,000 SP from the April month expiry was the most active put with an addition of 0.70 million in open interests.
- ➤ The maximum OI outstanding for Calls was at 14,500 SP (3.00mn) and that for Puts was at 14,000 SP (5.53mn)



#### Disclaimer:

The Information provided by SMS or in newsletter or in any document has been prepared by Shah Investor's Home Ltd (SIHL). The Information provided by SMS or in newsletter does not constitute an offer or solicitation for the purchase or sale of any financial instrument or as an official confirmation of any transaction. The information contained herein is from publicly available data or other sources believed to be reliable, but we do not represent that it is accurate or complete and it should not be relied on as such. SIHL or any of its affiliates/ group companies shall not be in any way responsible for any loss or damage that may arise to any person from any error in the information contained in this report or SMS. This Information provided by SMS, reports or in newsletter is provided for assistance only and is not intended to be and must not alone be taken as the basis for an investment decision. The user assumes the entire risk of any use made of this information. Each recipient of this Information provided by SMS, report or in newsletter should make such investigation as it deems necessary to arrive at an independent evaluation of an investment in the securities of companies referred to in this information provided by SMS, report or in newsletter (including the merits and risks involved), and should consult his own advisors to determine the merits and risks of such investment. The investment discussed or views expressed may not be suitable for all investors. This information is strictly confidential and is being furnished to you solely for your information.

The information should not be reproduced or redistributed or passed on directly or indirectly in any form to any other person or published, copied, in whole or in part, for any purpose. The information provided by report or SMS is not directed or intended for distribution to, or use by, any person or entity who is a citizen or resident of or located in any locality, state, country or other jurisdiction, where such distribution, publication, availability or use would be contrary to law, regulation or which would subject SIHL and affiliates/ group companies to any registration or licensing requirements within such jurisdiction. The distribution of this Information provided by SMS or in newsletter in certain jurisdictions may be restricted by law, and persons in whose possession this Information provided by SMS or in newsletter comes, should inform themselves about and observe, any such restrictions. The information provided by SMS, report or in newsletter is as of the date of the issue date of report or the date on which SMS provided and there can be no assurance that future results or events will be consistent with this information. This information is subject to change without any prior notice. SIHL reserves the right to make modifications and alterations to this statement as may be required from time to time. However, SIHL is under no obligation to update or keep the information current.

Nevertheless, SIHL is committed to providing independent and transparent recommendation to its client and would be happy to provide any information in response to specific client queries. Neither SIHL nor any of its affiliates, group companies, directors, employees, agents or representatives shall be liable for any damages whether direct, indirect, special or consequential including lost revenue or lost profits that may arise from or in connection with the use of the information. Past performance is not necessarily a guide to future performance. The disclosures of interest statements incorporated in the Information provided by SMS, report or in newsletter are provided solely to enhance the transparency and should not be treated as endorsement of the views expressed in the report. The analyst for this report certifies that all of the views expressed in this report accurately reflect his or her personal views about the subject company or companies and its or their securities, and no part of his or her compensation was, is or will be, directly or indirectly related to specific recommendations or views expressed in this report.

#### About Us:

Shah Investor's Home Ltd (SIHL) is an ISO 9001:2015 Certified financial Services Company established in 1994 at Ahmadabad, Gujarat. Customer satisfaction is guaranteed through our diversified product portfolio, professional management and customer first attitude. SIHL was the first broking house in Gujarat with membership in National Securities Depository Ltd (NSDL) and was the first broking name providing services in NSE F&O in Ahmedabad. Today, SIHL ranks among the top most players in Gujarat in retail stock broking area with 45 branches, 350 franchisee across India and providing service to more than 1,25,000 clients.